

# Lead partner welcome webinar Third call projects

21 JAN 2025 | 10:00 - 11:30



Follow us on social media: **f b in D** 

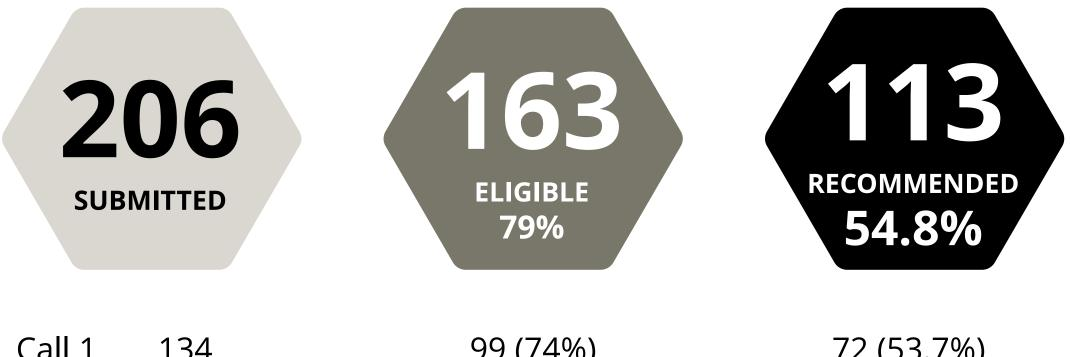


# Agenda

- 1. Welcome & meet the team
- 2. Steps to come (incl. fulfilment of conditions)
- 3. Subsidy contract
- 4. Project partnership agreement
- 5. Communication requirements
- 6. Events and resources online

# Welcome to Interreg Europe!

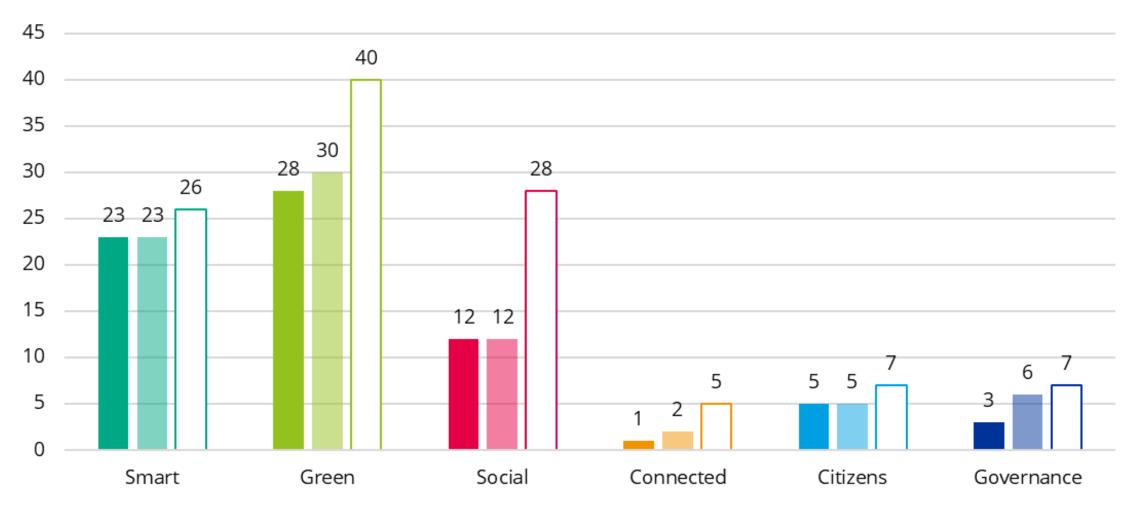
#### Call 3 success rates



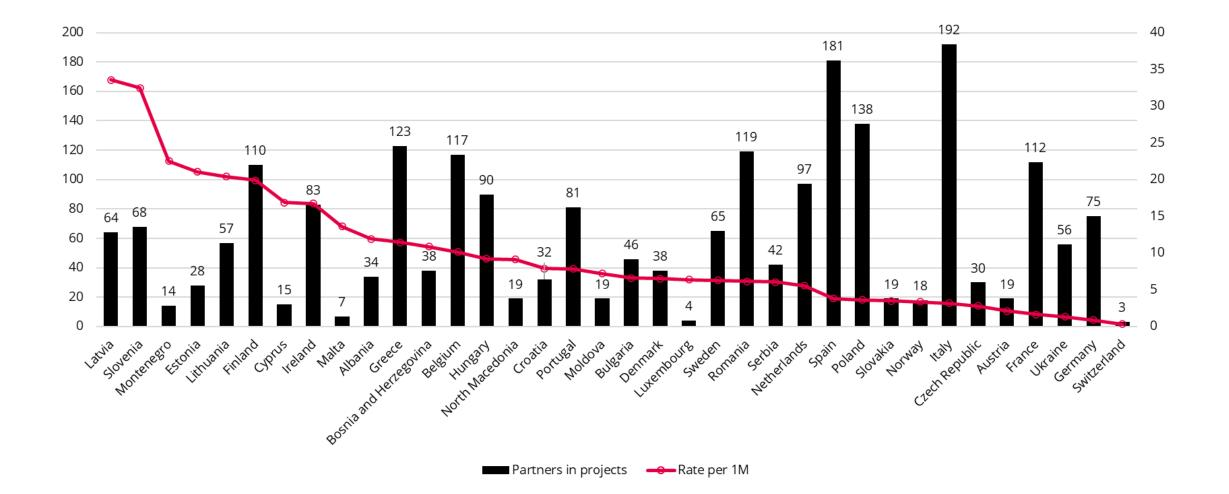
	134	55 (7470)	72 (33.770)
Call 2	146	114 (78%)	78 (53.4%)

# **Topics in projects**

■ Call 1 ■ Call 2 □ Call 3



## Approved project partners by countries



# Meet the team

# We are at your support

#### Finances and Audit

#### Management

#### Projects and Platform

#### Communication



https://www.youtube.com/watch?v=dygv5-2H6Ww



# Steps to come

#### Steps to come

- **10/12/2024** Projects approved under conditions
- January 2025 Online conditions meetings
- **14/03/2025** Final deadline for fulfilment of conditions
- 01/05/2025 Official start date of your project
- Signature of subsidy contract and partnership agreement

# Signature of the subsidy contract

- Electronic signature through **DocuSign**
- Link sent to LP legal representative + LP coordinator in copy
- LP representative signs within **3 weeks**
- MA signs shortly after LP signature
- LP receives PDF of signed subsidy contract

Phone number

# Lead partner (LP) principle

- Joint secretariat (JS) communicates with LP
- LP represents all project partners (PP)
- JS sends emails to all LP portal users
- LP sends **all** emails to policy officer (PO) + finance officer (FO) *Communication officer (CO) in copy if communication related* Please check and update **LP portal users**!

Last name

Permitted

operations

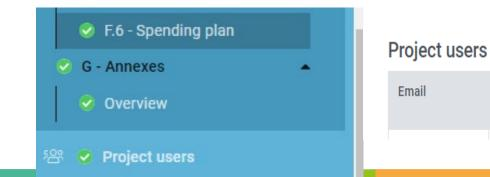
Roles

Organisation

Receives

notifications

First name



# S About subsidy contract

### Subsidy Contract structure

- Contract between the managing authority (MA) (Hauts-de-France) and LP
- 13 articles harmonised by INTERACT
- Annex 1 latest approved application form **on the Portal**
- Bilingual document (EN-FR same legal value)

# A standard document for all

#### Amount of the subsidy & details of the procedures

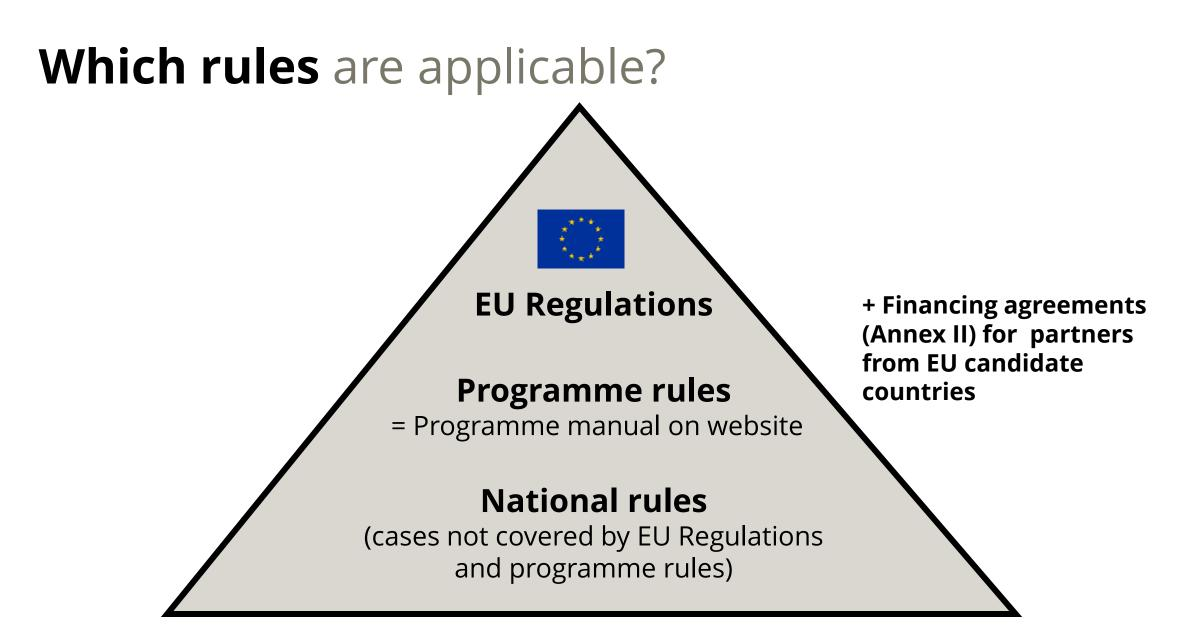


**NOT** in the subsidy contract



In the **application** form & **programme manual** 

(eg. Eligibility period and reporting rules)




SLIDE 21




# What are my obligations as LP?

#### SLIDE 22



Implementation of the project as planned in the project data (= project info in the Portal) and applicable rules



Project coordination & sound financial management



**Compliance with deadlines** (reporting, JS requests)




Transfers Interreg/NO funding to partners



Availability of documents **for any audit or evaluation for 5 years after last payment made to the project** 



Inform JS of changes



LP must inform the JS in case of change of:

- Legal status , legal succession
- Contact details
- Partnership changes
- Any other important change/ issues

# Information and communication

All you need to know in

#### **Next presentation!**


#### **Reporting obligations**

- Reporting procedures in **programme manual**
- Further guidance in LP seminar (March) and training days (September)

# Third call **reporting dates**

- 3 months after each semester
- **Start date:** 1 May 2025
- 1st reporting period: from MC (10/12/2024) to 31/10/2025
- 1st Progress Report deadline: 01/02/2026

# What if something goes wrong?



#### What can happen

# If budget is not spent as planned ?

- The subsidy may be reduced
- If obligations not complied with ?
  - Corrections may be implemented
  - The contract may be ended

# In case of LP or PP irregularities

The MA will turn against the LP for:

- any breach of contract by LP/PP
- the total amount concerned (in case of recovery)



# Project partnership agreement

# **Project partnership**

Only partners named in the application form

# Only costs paid by these partners are eligible



# Project partnership agreement

Is compulsory

- between the lead partner (LP)
- and the project partners (PP)

# Project partnership agreement

Contains:

- All obligations deriving from the subsidy contract
- Additional provisions agreed between partners (e.g. decision making, preparation costs,...)

# Project partnership agreement

- Template provided by the programme
- Amendments not contradicting subsidy contract possible
- Signed before the submission of the 1st report

ſ		

# **Key documents and resources**

- Programme manual
- Subsidy contract


- Discover the programme
- Look for funding

Co-funded by

the European Union

Арр

 Project partnership agreement



#### About us

Interreg

Europe

What is Interreg Europe ?

Facts and figures

Programme structure

2014-2020 programme

Country specific info

#### **Programme act**



Discover approved project inspired



Get policy advice and find your region

# **Solution Communication** requirements

# Checklist of publicity requirements

Logo set used	Required
All partner institutions provide project information on their website, if such a website exists, or otherwise on their social media sites	Required
All partner institutions' websites linked to Interreg Europe/ project website	Recommended
All partner institutions place the A3 project poster at a clearly visible to the public visible place on their premises	Required
Plaque or billboard clearly visible to the public at the start of the physical implementation of a pilot involving investment, the purchase of equipment, or the installation of equipment	Required
EU support mentioned on all documents used for the public or the participants in the project's activities	Required
Project website updated at least once every six months	Required
A royalty-free, non-exclusive, and irrevocable license to use all project communication and visibility material and any pre-existing rights attached to it to be granted to the programme/ the European Union	Required

# Programme tools and templates

- Project branding guidelines
- Main project visual
- A3 poster template
- Plaque/ billboard template
- PowerPoint template
- Social media templates
- Project website

### Project main visual



### **Project colour = topic**



#### The colour palette

						···· Logo block ·				
			pics					Ne	utral accent colo	
R:0	R:149	R:243	R:229	R:0	R:0	R:159	R:255	R:26	R:150	R:216
G:169	G:193	G:146	G:0	G:159	G:51	G:174	G:204	G:23	G:148	G:214
B:132	B:31	B:0	B:70	B:227	B:153	B:229	B:0	B:27	B:140	B:204
#00a984	#95c11f	#f39200	#e50046	#009fe3	#003399	#9FAEE5	#FFCC00	#1a171b	#96948c	#d8d6cc
C: 80	C: 50	C: 0	C: 0	C: 100	C: 100	C: 41	C: 0	C: 0	C: 5	C: 5
M: 0	M: 0	M: 50	M: 100	M: 0	M: 80	M: 30	M: 0	M: 0	M: 5	M: 5
Y: 60	Y: 100	Y: 100	Y: 60	Y: 0	Y: 0	Y: 0	Y: 100	Y: 0	Y: 15	Y: 10
K: 0	K: 0	K: 0	K: 100	K: 50	K: 15					
PMS:	PMS:	PMS:	PMS:	PMS:	PMS:	PMS:	PMS:	PMS:	PMS:	PMS:
3268 C	368 C	151 C	192 C	2995 C	Reflex Blue	2716 C	Yellow	Black	403 C	400 C

		····· Topic o	iccent		
R:74 G:182 B:152	R:173 G:205 B:101	R:247 G:169 B:65	R:235 G:92 B:98	R:50 G:190 B:240	R:58 G:114 B:184
#4ab698	#adcd65	#f7a941	#eb5c62	#32bef0	#3a72b8
C: 68 M: 0 Y: 50 K: 0	C: 40 M: 0 Y: 73 K: 0	C: 0 M: 40 Y: 80 K: 0	C: 0 M: 76 Y: 52 K: 0	C: 67 M: 0 Y: 0 K: 0	C: 80 M: 51 Y: 0 K: 0

Topic accent colours are used for the 3D Star element texture and various other visual elements. The topic accent colours must only be used in conjunction with the main topic colours and cannot be used as standalone colours.

Topic accent colours are not to be used in case of PMS printing.

#### Additional branding elements:

hexagon, colour line & 3D Star element

#### Hexagon

The hexagon, with slightly rounded corners, is a repetitive element of the visual identity.

It is encouraged to use the hexagon shape in presentations, infographics and even for framing images. The proportion and rotation of the hexagon must not be altered in any way.

#### Interreg Europe topic colour line



The coloured line, composed by the topic and topic accent colour can be used to highlight and reinforce the visual identity on various supports. The angle in which the two colours are separated must always be 60°. Projects must never use any other topic colour than their own.


#### Interreg Europe 3D Star element



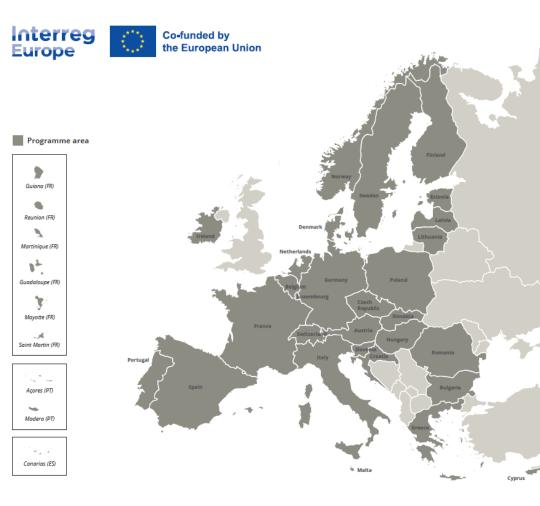
The size and proportions of this graphical texture can be dynamically adjusted. In order to create a 3D effect, each second row is composed by mirrored elements. Its usage should be restriced to cover or back pages with a limited amount of text. In case of borderless printing, please ensure careful trimming and prepare the bleed area correctly.



### Map, asset library + icons








## Project **poster**

### You will need to provide:


- Image
- Sentence to describe your project



## Social media



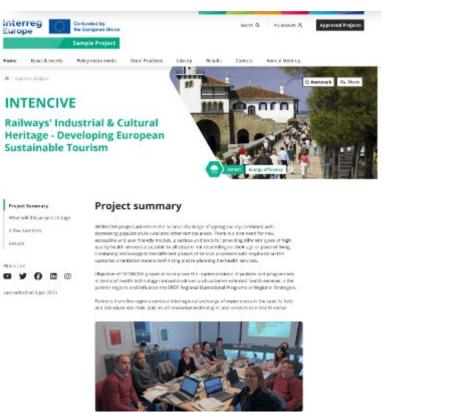
### Power point template



### Project website

681475

And sizes





200 C	1	E.
Pringenous )	Parking 1	State grad partner ()
Exercised contracts authority of Captorneys	tion to other the sector of property	satisty, there and survey by conserves.

#### What will this project change

See the resonance grant importance remain of search the emailment and grant process of encoders append third events and point and tensors and shares all balances are simple instances and scatterer schedule appendix of spin third sector based on the search of scatter paragraphics from schedule parameters and point the scatter parameters.





# List of key communication activities

- Organise one final **project dissemination event**
- Participate in 6 to 10 events at programme level during the project lifetime
- Create an account in Interreg Europe's online community for all project partners involved
- Provide at least **1 high-quality photo** related to the project topic
- Produce and publish **at least two short videos** about the project
- Publish and regularity update project presentation on achievements (ppt or similar)

# **Communication and visibility material**

### royalty-free, non-exclusive and irrevocable license

#### **REGULATION (EU) 2021/1060 OF THE EUROPEAN PARLIAMENT AND OF THE COUNCIL**

#### https://eur-lex.europa.eu/legal-content/EN/TXT/HTML/?uri=CELEX%3A32021R1060#d1e37-479-1

#### Article 49

(...) communication and visibility material including at the level of beneficiaries is made available upon request to Union institutions, bodies, offices or agencies and that a royalty-free, non-exclusive and irrevocable licence to use such material and any pre-existing rights attached to it is granted to the Union in accordance with Annex IX. This shall not require significant additional costs or a significant administrative burden for the beneficiaries or for the managing authority.


#### Annex IX

2. The licence on intellectual property rights referred to in Article 49(6) shall grant to the Union at least the following rights:

2.1. internal use i.e. right to reproduce, copy and make available the communication and visibility materials to Union's institutions and agencies, Member States' authorities, and their employees;

- 2.2. reproduction of the communication and visibility materials by any means and in any form, in whole or in part;
- 2.3. communication to the public of the communication and visibility materials by using any and all means of communication;
- 2.4. distribution to the public of the communication and visibility materials (or copies thereof) in any and all forms;
- 2.5. storage and archiving of the communication and visibility materials;
- 2.6. sub-licensing of the rights on the communication and visibility materials to third parties.

# Project videos




### Each video should:

- Be short (up to 3 min)
- Copyright-free material used
- Useful to all project partners
- Not exceed costs of 5,000 euros per video

At least **two** to be produced:

- presenting the project at the **start**
- achievements towards the end

### Project presentation



### It should:

- Present achievements, policy changed
- Cover all regions/ project partners involved
- Be regularly updated

### Partners' own website or social media



### What should be included?

- Short description about the project, its aims and results
- Highlight EU financial support
- Main project visual
- Link to project website

### Poster



- 6 months after approval of their project
- Location: readily visible to the public, such as entrance area of the building
- Can't be a roll-up banner
- Could be an electronic display

# **Plaques/ billboards**



### If **physical investment** is involved

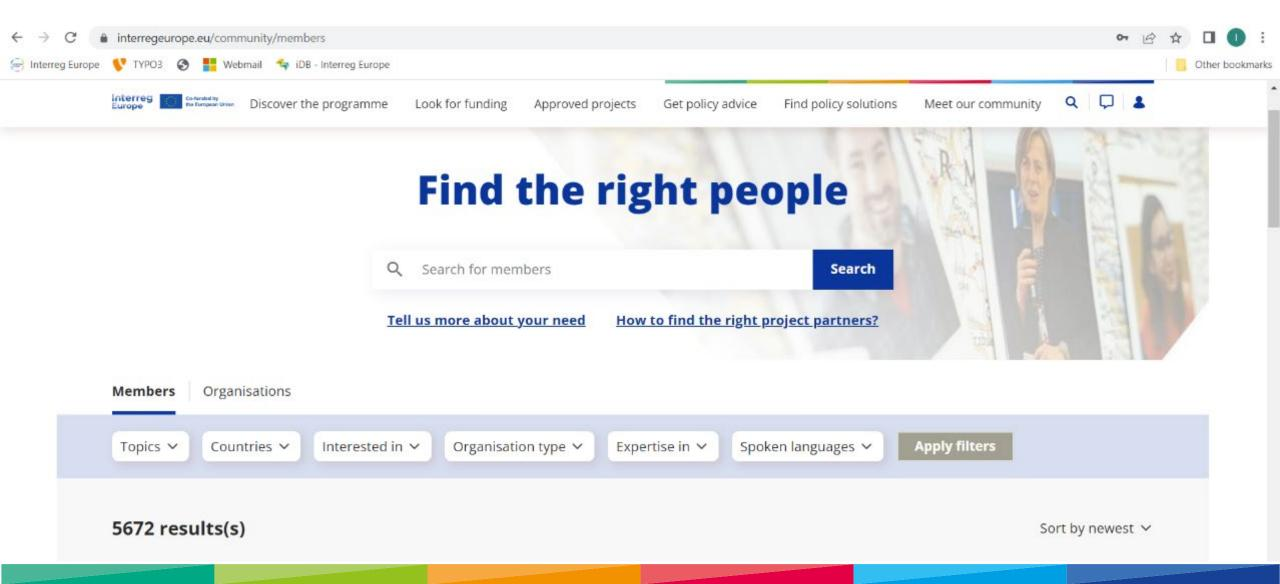
- Placed at the start of pilot involving investment, the purchase of equipment, or installation of equipment
- Template will be provided by the programme

### Useful links

- Implement a project page 2021-2027 https://www.interregeurope.eu/help/project-implementation-2021-2027
- Help Centre
  https://www.interregeurope.eu/help-centre
- Programme manual https://www.interregeurope.eu/sites/default/files/2023-02/IR-E\_programme\_manual\_annexes.pdf
- Sign up to our **newsletter**

<u> https://www.interregeurope.eu/#block-newsletterblock</u>

# Join Interreg Europe's community



# Upcoming events



**18 March, Krakow** (PL) - Lead partner seminar

**19-20 March, Krakow** (PL) - Europe, let's cooperate 2025

**April or June** - Webinar on project websites

**June** – Policy Learning Platform meet up with projects (webinar)

**September/October, Lille** (FR) **TBC** - Seminar on project implementation (activities, finances, communication)

# **Upcoming events**





Murcia

### Building water resilience in times of floods and droughts

The Policy Learning Platform will host a workshop on local and regional policies towards greater resilience against droughts and floods in Murcia, Spain, on 26 February 2025.

By Platform

# Thematic events (webinars + workshops) by the Policy Learning Platform

#### https://www.interregeurope.eu/news-and-events





**Co-funded by** the European Union

# Thank you!



Lead partner welcome webinar Online